

COLD WORK TOOL STEELS

App	lication	Segments
-----	----------	----------

Cold Work				
	C - I	_ 1 \ \ 1	A /	.I.
		\cap \vee	vor	· K

Available Product Variants

Long Products*

Plates

Product Description

BÖHLER K100 is a 12% ledeburitic chromium steel and corresponds to material number 1.2080 (X210Cr12). This commonly used tool steel is highly resistant to abrasive wear. Compared to modern cold work tool steels, BÖHLER K100 has the advantage of simple heat treatment with lower hardening temperatures and single tempering. However, this characteristic tempering behaviour limits the use of advanced coatings.

Process Melting

Airmelted

Properties

> Wear Resistance : good

Applications

- > Machine knife (for producers)
- > Fine Blanking, Stamping, Blanking
- > Rolls

- > Rolling
- Standard Parts (Molds, Plates, Pins, Punches)
- > Wear parts

- Cold Forming
- > Components for the recycling industry
- General Components for Mechanical Engineering

Technical data

SEL
EN
UNS
AISI
JIS

Standards		
	4957	EN ISO



^{*} Presented data refer exclusivly to long products. Please observe the detailed explanations at the end of the data sheet (pdf).



Chemical composition (wt. %)

С	Si	Mn	Cr
2.00	0.25	0.35	11.50

Material characteristics

	Compressive strength	Dimensional stability during heat treatment	Toughness	Wear resistance abrasive	Wear resistance adhesive	
BÖHLER K100	**	**	*	***	**	
BÖHLER K105	**	**	*	** **		
BÖHLER K107	**	**	*	***	* **	
BÖHLER K110	**	***	* ***		* **	
BÖHLER K190 MICROCLEAN	***	****	***	*** *** ***		
BÖHLER K294 MICROCLEAN	****	****		****	****	
BÖHLER K340 ISODUR	***	***	***	***	****	
BÖHLER K340 ECOSTAR	***	***	** **		**	
BÖHLER K346	***	***	***	***	**	
BÖHLER K353	**	***	**	**	**	
BÖHLER K360 ISODUR	***	***	***	***		
BÖHLER K390 MICROCLEAN	****	**** *** ***		****	****	
BÖHLER K490 MICROCLEAN	***	****	***	***	****	
BÖHLER K497 MICROCLEAN	****	****	***	****	****	
BÖHLER K888 MATRIX	***	****	****	**	**	
BÖHLER K890 MICROCLEAN	***	****		***	***	

Delivery condition

Annealed

Hardness (HB)	max. 248
1 101011635 (110)	111UX, 240

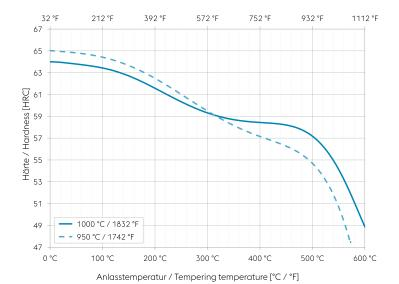




Heat treatment

Annealing						
Temperature	800 to 850 °C	Slow controlled cooling in furnace at a rate of 10 to 20 °C/hr (18 to 36 °F/hr) down to approximately 600 °C (1112 °F) Further cooling in air.				
Stress relieving						
Temperature	650 °C	After through heating, hold in neutral atmosphere for 1-2 hours. Slow cooling in furnace Intended to relieve stresses caused by extensive machining or in complex shapes.				
Hardening and Tempering						
Temperature	940 to 970 °C	Quenching: Oil, salt bath (220 to 250 °C or 500 to 550 °C 428 to 482 °F or 932 to 1022 °F), gas, compressed or still air if thickness does not exceed 25 mm (0,98 inch) and if hardening temperature is on the upper side of the range. Holding time after temperature equalization: 15 to 30 minutes. After hardening, tempering to the desired working hardness according to the tempering chart.				

Tempering chart



Specimen size: square 20 mm (0,787 inch)

Slow heating to tempering temperature immediately after hardening.

Time in furnace 1 hour for each 20 mm (0,787 inch) of workpiece thickness but at least 2 hours.

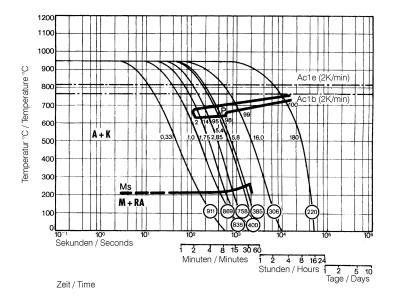
Please refer to the tempering chart for guide values for the achievable hardness after tempering.

Tempering for stress relieving 30 to 50 $^{\circ}$ C (86 to 122 $^{\circ}$ F) below the highest tempering temperature.

Cooling in air after each tempering step is recommended.



Continuous cooling CCT curves



Austenitising temperature: 950 °C (1742 °F)

Holding time: 30 minutes

O Vickers hardness

2...100 phase percentages

0.33...180 cooling parameter λ , i.e. duration of cooling from 800 to 500 °C (1472 to 932 °F) in s x

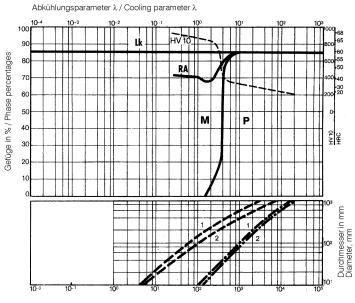
2 K/min... cooling rate in the range of 800 to 500 °C (1472 to 932 °F)

A... Austenite K... Carbide P... Perlite

M... Martensite RA... Retained austenite

Ms... Martensite starting temperature

Quantitative phase diagram



Kühlzeit von 800°C auf 500°C in Sek. / Cooling time in sec. from 800°C to 500°C

HV10... Vickers Hardness Lk... Ledeburite carbide RA... Residual austenite M... Martensite P... Perlite

- - - Oil cooling

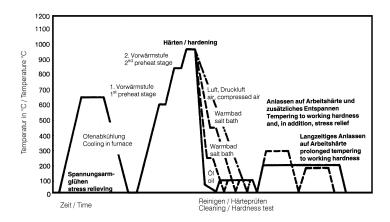
- • - Air cooling

1... Edge or face

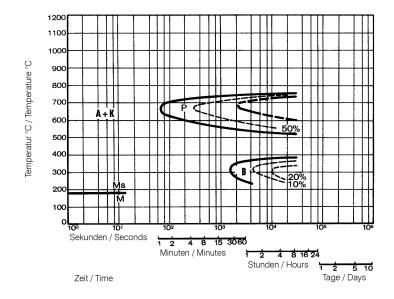
2... Core



Heat treatment sequence



Isothermal TTT curves



Austenitising temperature: 950 °C (1742 °F) Holding time: 30 minutes

A... Austenite

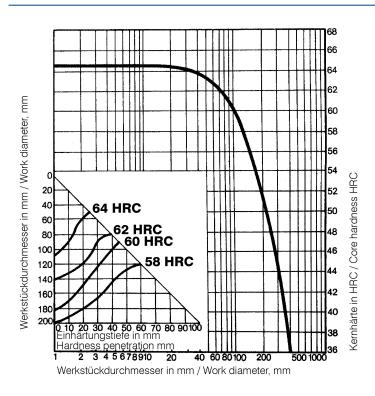
K... Carbide P... Perlite B... Bainite

M... Martensite

Ms... Martensite starting temperature



Influence of work diameter on core hardness and hardness penetration



Hardening temperature: 950 °C (1742 °F) Quenchant: Oil

Physical Properties

Temperature (°C)	20
Density (kg/dm³)	7.7
Thermal conductivity (W/(m.K))	20
Specific heat (kJ/kg K)	0.46
Spec. electrical resistance (Ohm.mm²/m)	0.65
Modulus of elasticity (10 ³ N/mm ²)	210

Thermal Expansions between 20°C | 68°F and ...

Temperature (°C)	100	200	300	400	500	600
Thermal expansion (10 ⁻⁶ m/(m.K))	10.5	11	11	11.5	12	12

If other available product variants are listed in addition to long products, please note that these may differ in terms of melting process, technical data, delivery and surface condition as well as available product dimensions. For mandatory technical specifications, other requirements and dimensions, please contact our regional voestalpine BÖHLER sales companies. The data contained in this brochure is merely for general information and therefore shall not be binding on the company. We may be bound only through a contract explicitly stipulating such data as binding. Measurement data are laboratory values and can deviate from practical analyses. The manufacture of our products does not involve the use of substances detrimental to health or to the ozone layer.

voestalpine BÖHLER Edelstahl GmbH & Co KG

Mariazeller Straße 25 8605 Kapfenberg, AT T. +43/50304/20-0 E. info@bohler-edelstahl.at https://www.voestalpine.com/bohler-edelstahl/de/

